PBH - HEAVY DUTY ELEVATED POST BASE





The PBH is suitable for heavy duty post support applications including Glulam timber posts,with a standoff height of 216mm. Dowels included. PBH75 suitable for posts 75 x 75mm to 120 x 120mm PBH120 suitable for posts 120 x 120mm to 200 x 200mm





ETA-07/0285, UK-DoP-e07/0285

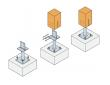
FEATURES






Material

· Hot-dip galvanised mild steel plate





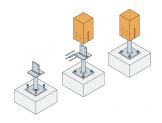
APPLICATIONS

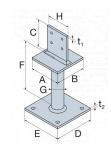
PBH - HEAVY DUTY ELEVATED POST BASE



TECHNICAL DATA

Product Dimensions





References	Timber Post Size	Product Dimensions [mm]											Bottom plate holes
	[mm]	Α	В	С	D	Е	F	G	Н	t ₁	t ₂	Ø8,5	Ø14
PBH75	75x75 - 120x120	75	75	110	160	100	216	42.4	45	8	8	2	2
PBH120	120x120 - 200x200	120	120	110	155	155	216	42.4	90	8	8	4	4

Product characteristic capacities - Simplified values

References	Simplified product capacities - Timber to Concrete													
	Number of Fasteners				Simplified characteristic capacities - Timber C24 [kN]									
	On post		On concrete			R _{2.k}			R _{3.k} =R _{4.k}			R _{5.k} =R _{6.k}		
	Qty	Туре	Qty	Туре	R _{1.k} *	Width of the post [mm]			Width of the post [mm]			Width of the post [mm]		
						80	100	120	80	100	120	80	100	120
PBH75	4	STD Ø8	2	Ø12**	105.5	8.1	9.5	10.4	5.5	6.5	7.1	5.8	6.6	7.3
PBH120	4	STD Ø8	4	Ø12**	156.4	20.7	20.7	20.7	7.7	7.7	7.7	7.3	7.9	8.5

^{*}The published characteristic capacity is based on medium term load duration and service class 3 according to EC5 (EN 1995) (k_{mod} = 0.7). For other load duration and service class, please refer to the ETA to get more accurate capacities.

^{**}Refer to the Simpson Strong-Tie anchor product range for suitable anchors. Typical anchor solutions are BOAXII, SET-XP, WA, AT-HP, depending on the concrete type, spacing and edge distances.

PBH - HEAVY DUTY ELEVATED POST BASE



INSTALLATION

Installation

- Use the flitch plate to mark and drill the 8mm diameter holes for the dowels
- Cut a 9mm slot in the side adjacent to the drilled holes, for the flitch plate
- Fix to the foundation with M12 anchors
- Lower the post onto the flitch plate, align the holes and fit the dowels
- Not recommended when the top of post/column is not restrained (e.g. fence post)
- Stainless steel option available to order

